

Summer Music Clinic JUNIOR

2022 Account Creation, Application, & Enrollment Walk-Through



Account Creation

1. From Summer Music Clinic (SMC) Junior's webpage (www.precollege.wisc.edu/smc/junior-session), click the blue 'Apply to SMC Junior' button to be taken to the registration and enrollment system.
2. Begin by clicking 'Sign Up' at the top, right side of the screen.



Summer Music Clinic Junior



Duration 1 Weeks
Location Madison Campus
Total Courses 1 Courses
Credentials Certificate of Completion

Apply

3. You will be prompted to create your **student** user account by entering your (the student's) name, date of birth, a user name, and email address.
 - a. *If adults are assisting their student with registration, please create the user account as the student.*
 - b. *If adults are registering multiple students, create a separate user account for each student.*

Personal Information

Prefix	First Name	Middle Name
	Zander	
Last Name *	Suffix	Date of Birth *
Zane		12/01/09

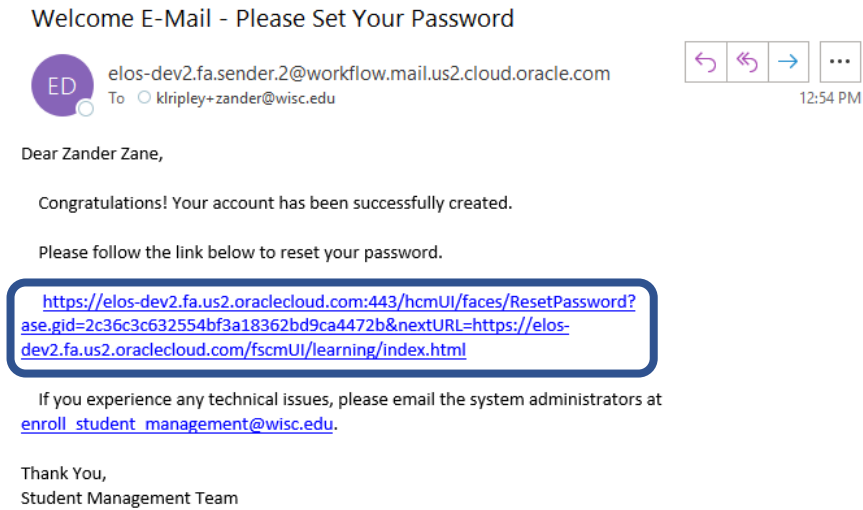
Account Information

User Name *	Email *	Confirm Email *
Zander.Zane	klripley+zander@wisc.edu	klripley+zander@wisc.edu

Cancel

Register

4. You will receive an email to set your account password. Click on the link provided in the email.
The hyperlink is valid for 24 hours.




5. You will then be prompted to set ('reset') your password.

The image shows a web page titled "Sign In Oracle Applications Cloud". Below the title is a "Reset Password" section. It contains two password input fields, each with a masked password of seven dots. Below the fields is a green "Submit" button.

6. You will be returned to the system main page where you will click on the Summer Music Clinic **JUNIOR** program tile and then 'Apply'.

The image shows a program tile for "SUMMER MUSIC CLINIC". The title "SUMMER MUSIC CLINIC" is in large, bold, yellow letters. Below it, the text "Junior" is in smaller black letters. To the right of the title, there is a table with details: Duration (1 Weeks), Location (Madison Campus), Total Courses (1 Courses), and Credentials (Certificate of Completion). At the bottom of the tile is a red "Apply" button.

7. At the top, next to the text 'Already have an account?', click 'Sign In'.



8. Enter your newly created username and password and click 'Sign In'.

A screenshot of the Oracle Applications Cloud sign-in page. At the top is a dark banner with "Sign In" and "Oracle Applications Cloud" in white. Below the banner are two input fields: the first contains "Zander.Zane" and the second contains ".....". Below the password field is a blue link that says "Forgot Password". At the bottom is a blue button with the text "Sign In" in white, which is highlighted with a blue rounded rectangle.

9. Now signed in, click the 'Apply' button again to begin the SMC Junior application.

Application Walk-Through

1. Select the year you wish to participate in SMC Junior.

When do you want to start?

A screenshot of a year selection dropdown menu. The dropdown is open, showing the year "2022". To the right of the dropdown is a blue button with the text "Select" in white, which is highlighted with a blue rounded rectangle.

2. Begin to fill out the SMC Junior application questions. **Please ensure you read all instructions very carefully.**

TIP: Click the 'Save' button at the top-right to save your application progress at any time. You may also log out and return later to complete and submit the application.

3. Verify and add a Student Name as appropriate.

Student Information

First, enter your primary name. To add additional names, click 'Add Names'. Mark your preferred name by clicking the 'Preferred' radio button.

Name Type *

A screenshot of a dropdown menu for "Name Type". The dropdown is open, showing the option "Primary".

First Name *

Zander

Last Name *

Zane

I only have a legal last name (no first name) ☐

Add Names

4. Verify and add the Student Email Address as appropriate.

Student Email Address

Enter at least one email address. To add additional email addresses, click 'Add Emails'. Mark your preferred email by clicking the 'Preferred' radio button.

Email Type *

Work

Email *

klripley+zander@wisc.edu

☒ Preferred

i The preferred instance cannot be removed.

Email Type *

Home

Email *

klripley+zander@wisc.edu

☐ Preferred

Remove

Add Emails

5. Enter at least one Student Phone Number.

Student Phone Number

Enter at least one phone number. To add additional phone numbers, click 'Add Phones'. Mark your preferred phone by clicking the 'Preferred' radio button.

Phone Type *

Phone *

+1	608	7778877
----	-----	---------

Add Phones

6. Enter at least one Student Address.

Student Address

Enter at least one address. To add additional addresses, click 'Add Addresses'. Mark your preferred address by clicking the 'Preferred' radio button.

Address Type *

Address *

Country

Address Line 1 *

Address Line 2

City *

State *

Postal Code *

County

Add Addresses

7. Enter the student's Biographical Information.

Student Biographical Information

Date of Birth *

12/1/09



Gender Identity *

Male

Pronouns *

He, him

Hispanic or Latino?

Yes

Race (Check all that apply):

- ☐ American Indian or Alaska Native
- ☐ Asian
- ☐ Black or African American
- ☐ Native Hawaiian or Other Pacific Islander
- ☒ White
- ☐ Hmong
- ☐ Cambodian
- ☐ Laotian
- ☐ Vietnamese
- ☐ Other Asian

8. Enter at least one Parent/Guardian and their information.

Parent/Guardian Relationship(s)

Enter your primary Parent/Guardian information below. To add a second Parent/Guardian, click the 'Add Relationships' button.

Relationship to Student *

Father

Parent/Guardian First Name *

Dad

Parent/Guardian Last Name *

Zane

Parent/Guardian Address *

Including City, State, & Zip Code

21 N Park St. Madison, WI 53715

Parent/Guardian Primary Phone Number *

+1 608 7778877

Parent/Guardian Primary Email Address *

dad.zan@test.com

Add Relationships

9. Enter at least one Emergency Contact, other than the parent(s)/guardian(s) listed above.

Emergency Contacts

While parents will be contacted first in an emergency, please list at least one additional contact person (other than the parent(s)/guardian(s) listed above). To add a second Emergency Contact, click the 'Add Emergency Contacts' button.

Emergency Contact Relationship to Student *

Grandparent

Emergency Contact First Name *

Nancy

Emergency Contact Last Name *

Zane

Emergency Contact Primary Phone Number *

+1 608 4445544

Emergency Contact Primary Email Address *

grandma.zane@test.com

Add Emergency Contacts

10. Enter the student's Educational Information. Begin to type the formal name of your school and click on the name from the list. (If your school's name does not appear, type in your school's full name.)

Educational Information

Type in the formal name of your school and click on the name from the list. (If your school name does not appear, type in your school's full name.)

Current School Name *

badger

Enter 200 or fewer

Badger Ridge Middle School (Verona, WI)

Current Grade Level *

Grade 7

11. Answer the three SMC Additional Information questions.

Summer Music Clinic Additional Information

Student Type *

Residential

Financial Aid *

More information at:

<https://precollege.wisc.edu/smc/financial-information/>

I WILL apply for Financial Aid

T-Shirt Size *

Adult Medium

12. Choose ONE of the SMC Junior Paths: Band, Chorus, Modern Expressions, or Orchestra. *(If you choose Band, Chorus, or Orchestra, you will select your instrument or voice part from the appropriate drop-down menu. If you choose Modern Expressions, check the Modern Expressions Path checkbox and type the ONE identity that best describes you from the listing.)*

Choose ONE Summer Music Clinic Path

Choose ONE of the following SMC Paths: Band, Chorus, Modern Expressions, OR Orchestra. (If you plan to pursue the Modern Expressions Path, please check the Modern Expressions Path checkbox and type in ONE musical identity.)

Band Path

Chorus Path

Modern Expressions Path



Modern Expressions Identities include: Acoustic Guitar, Composer/Songwriter, Drum Set, Electric Guitar, Music Listener, Music Technology Enthusiast, No Previous Musical Experience, Other Instrument, Percussion, Piano, String Instrument, Ukulele, Voice, or Wind Instrument. ***If you plan to pursue Modern Expressions, type the ONE identity that best describes you in the text box below.***

Modern Expressions Path Identity

Music Technology Enthusiast

Orchestra Path

13. Finally, parents, read through the SMC Agreements and check the agreement checkbox. Additionally, respond to the Photography/Video Release.

SMC Agreements

Parents: Please read the following statements carefully. Agree by clicking the 'Parental Agreement' checkbox. Then indicate your 'Photography/Video Release' preference.

I hereby give permission for the University of Wisconsin-Madison to collect information from me and my child through an online platform, for the limited purpose of Program registration and participation. I understand that this information will not be shared with any third-party, unless otherwise required by the third-party platform provider for participation. I understand that all programs are subject to all UW-Madison guidance and policy around interacting in virtual spaces. For additional information on the University's privacy policies, please visit: <https://kb.wisc.edu/helpdesk/99583> & <https://kb.wisc.edu/45390>

In consideration of the student's participation in this Precollege program, I agree to hold harmless and indemnify the Board of Regents of the University of Wisconsin System, and the University of Wisconsin-Madison, their officers, agents, and employees from any and all liability, loss, damages, costs, or expenses which are sustained, incurred, or required arising out of the actions of my son, daughter, or ward in the course of the event/camp. I understand the nature of the activity(ies) and I understand that participation is voluntary. I certify that my student is fit to participate in all program activities and I choose freely to have my student participate.

I agree to receive communication from Badger Precollege and the UW-Madison Office of Admission and Recruitment for information regarding precollege and university programs.

Parental Agreement



I further hereby authorize the University of Wisconsin-Madison to photograph and video/audio record my child during the Program, and use or distribute any photograph, audio or video recording ("Materials") related to Program activities that my child is depicted in. I also authorize use of these Materials for publication in a brochure, on University of Wisconsin-Madison websites, or other University of Wisconsin-Madison promotional material. Materials may also be distributed to other Program participants, or the public for educational purposes, including but not limited to a Program group photograph of all participants.

Photography/Video Release *

Yes

14. Review the final text and click 'Submit'!

Before You Submit!

This program application requires a nonrefundable application fee which will be paid on the next page. Once the application has been processed and you enroll in your desired SMC Junior courses, you will be billed for the tuition cost.

Save/Submit Application

If you wish to save your application and return to finish it later, click the 'Save' button at the top of the page. Once your application is complete, you may click the 'Submit' button below. (Once the application is submitted, you will not be able to make changes.)

Submit

15. SMC Junior requires a nonrefundable application fee. Enter your credit card details and click 'Pay' at the bottom.

< Make a Payment

Information

You need to pay \$50. Your request won't be completed until you make this payment.

Payment Amount

Amount Due

\$50.00

Credit Card Details

Billing Information

* Required field

First Name *

Dad

Last Name *

Zane

Address Line 1 *

21 N Park Street

Address Line 2

City *

Madison

Country/Region *

United States of America

State/Province *

Wisconsin

Zip/Postal Code *

53715

Phone Number

6087778877

Email

sendmail-test-discard@oracle.com

Payment Details 🛡️

Card Type *

☒ Visa
 ☐ Mastercard

☐ Amex
 ☐ Discover

Card Number * 4111111111111111

Expiration Month * 12 Expiration Year * 2022

CVN * This code is a three or four digit number printed on the back or front of credit cards. 838

Pay

16. The next screen will confirm the submission of your application and the application fee.

Confirmation

✓

Your payment of \$ 50 has been billed to your card ending with the numbers XXXXXXXXXXXX1111.

Receipt UWR102003 has been created. A confirmation has been sent to your email klripley+zander@wisc.edu.

Your application was submitted.

Return to Applications

17. You will also receive an application confirmation email confirming your admittance to the program! **Your next step is to enroll in your class selections!**

Enrollment

1. If you are still logged in to the system, you may click on the UW-Madison logo at the top to be returned to the main page where you will click on the Summer Music Clinic Junior tile again. (Alternatively, you may click on the system link in your admission email and sign back in.)

2. Click on the 'Courses' tab.

Summer Music Clinic Junior



Duration 1 Weeks
Location Madison Campus
Total Courses 1 Courses
Credentials Certificate of Completion

Apply

SMC Junior is for students completing grades 6-8. Come to play, sing, create, and learn about music at all experience levels. Students will choose one of four paths based on what they create, sing, or play and then have one hour per day to choose an elective to dig deeper, try an additional path, or try something new! Each path has a balance of small and large...

[Show More](#)



Band, Chorus, and Orchestra participants will enroll in **TWO** courses of your choosing. The **first** course is to be selected based on your desired path: Band, Choir, OR Orchestra. The **second** elective course is to be selected from the 'Pick an Elective' section for third period. (For example, if you are a Band student, you will select one course from the Band Path and one course from the 'Pick an Elective' section.)

Courses are listed alphabetically except for Jazz Ensemble and Fiddle Band Low Strings. They are both located at the end of the elective section in the last chevrons so that you can indicate your instrument.

Modern Expressions participants will enroll in **ONE** elective course for third period, to be chosen from the 'Pick an Elective' section.


3. Click the chevron icon next to each section of courses to view the course options.

Courses

Program Details

▼ Program Requirements


▼ BAND, CHOIR, MOD EXPR, ORCH PATH-PICK AN ELECTIVE



SMC-JR 1000-Acting for Musicians


Open

SMC-JR 1000-Summer 2022
06/20/2022 - 06/24/2022
3rd Period, 10:10 AM - 11:00 AM
CST, Madison



Add to Cart


4. When you have determined your desired course(s) from the appropriate section(s), Click 'Add to Cart' next to the course(s). *Remember, you will enroll in TWO courses for Band, Chorus, and Orchestra participants - ONE course for Modern Expressions participants.*



SMC-JR 1001-Dance for Musicians

Open

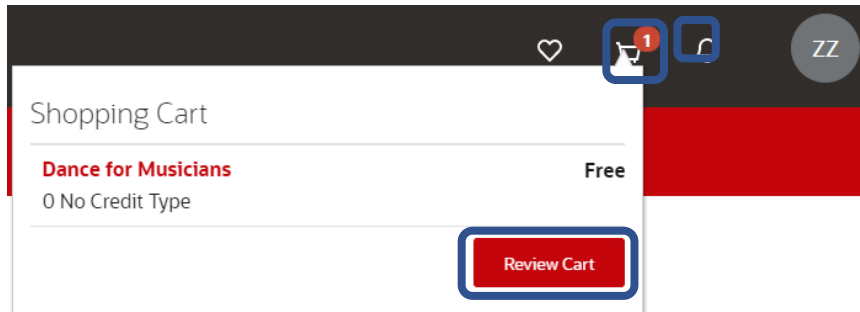
SMC-JR 1001-Summer 2022
6/20/22 - 6/24/22
3rd Period, 10:10 AM - 11:00 AM
CST, Madison



Add to Cart

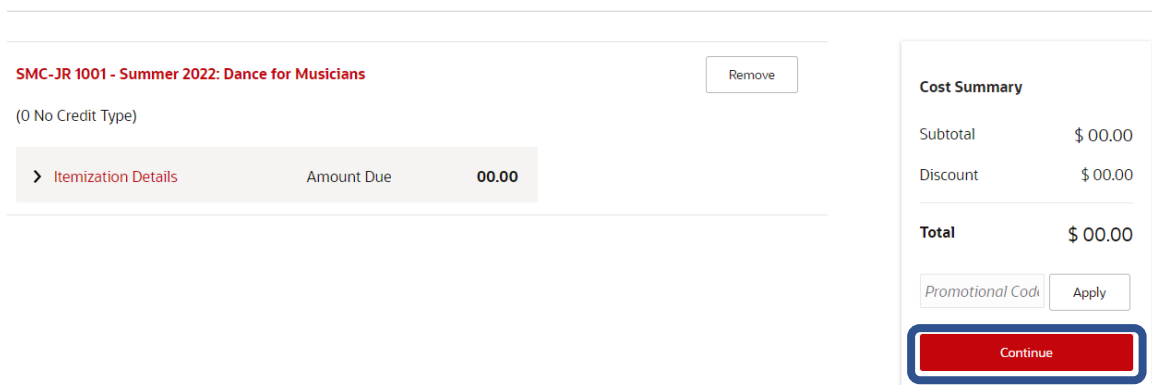
****If you are debating between a few different courses, you may click on the heart icon next to each potential course. This action adds courses to your Wishlist! At the top of the page, you can click on the heart icon to view all your wishlisted courses and even add to your cart directly from your Wishlist.*

- Once added to your cart, scroll to the top of your screen, and click on the cart icon and click 'Review Cart' to check out.



- To enroll in the course(s) indicated in your cart, click 'Continue'. You will notice a zero-dollar charge indicated. While no fees are due at this time, you will be billed in mid-May.

Review Cart



- A confirmation screen will appear, and you will also receive an email indicating your enrollment!

